

VHF RADIOTELEPHONE JHS-7705/780D

T

10W 2scan 3th

NC 0 AIS 25W



- a first class VHF with an advanced modular design that allows for maximum installation flexibility

JRC

Direct call by AIS[™] Easy operation with JOG dial Intercom & loudhailer function 3.8" high brightness LCD screen 120 seconds recording



VHF series -performance features

Unique features

• Available as semi-duplex or full-duplex, this class A VHF radiotelephone incorporates advanced modular design that allows for maximum installation flexibility.

Direct call by AIS™

When connecting your AIS to the new VHF, new possibilities become available. This innovative feature, unique to JRC, allows you with one push of the button, to quickly navigate through a list of targets in your surrounding area. Bearing, range and MMSI information of target vessels are sorted from the shortest range upwards. You can now easily select the vessel you wish to get in contact with, and send a DSC message immediately.

Intercom and loudhailer

The VHF radiotelephone has an intercom functionality for easy communication with multiple other VHF controllers onboard! Additionally, to always be in full control and on top of communication with deck or dock hands, a loudhailer function is built in. An optional external speaker with amplifier increases talk power, making your messaging loud and clear, thereby adding to the safety of the vessel.

Clear display

Improved visibility is realised by the integrated 3.8" high brightness silver LCD screen with excellent sunlight viewability. The main data is displayed in large characters for easy reading.

Extendable up to 5 controllers

The VHF series configuration allows having up to 5 controllers covering various important sections onboard. Additionally, there is a range of possibilities for connecting extra handsets and printers.

120 seconds digital recording

JRC has included a recording function for the last 120 seconds of open squelch (voice).

In situations where loud engines or other background noises disrupt your reception, this characteristic feature enables you to immediately repeat any unclear messages.





VHF series -developed for maximum ease of use

Wing controller

For wing and/or outside applications, JRC has developed an optional, simplified channel selector. This compact weatherproof unit allows basic operation, such as channel and power selection, and has a channel 16 preset.

Easy configuration

The JHS-770S/780D is developed upon maximum flexibility, having a separate transceiver and controller allowing flexible installation in confined spaces. Either panel, desktop or overhead mounting is possible with this size reduced VHF radiotelephone.



Easy operation

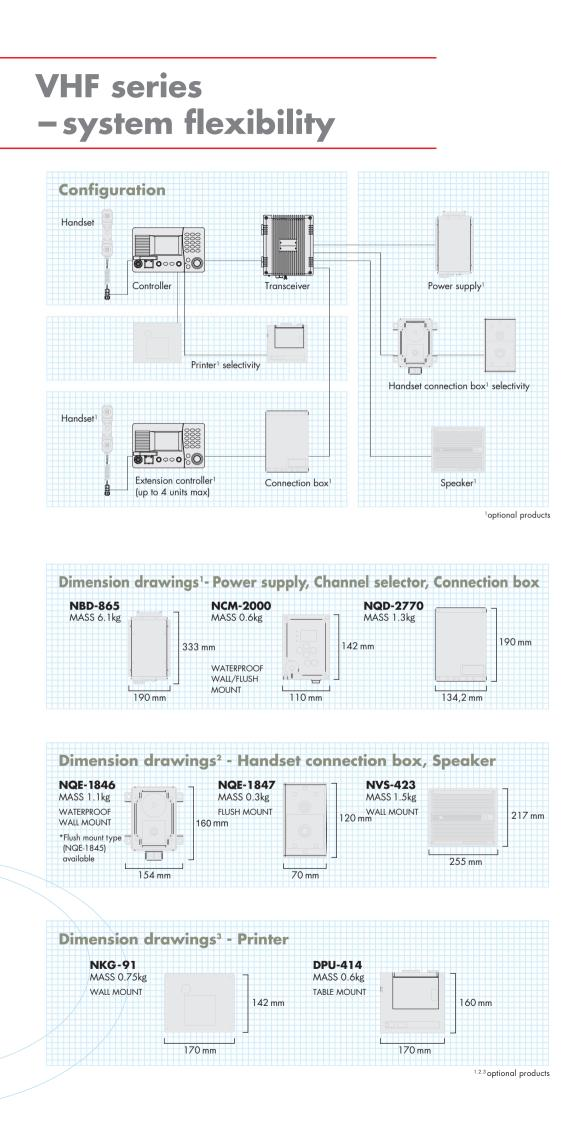
The combination of push buttons and JOG dial operation, together with JRC's innovative software including easy menu structures ensures logical, accurate and convenient operation.



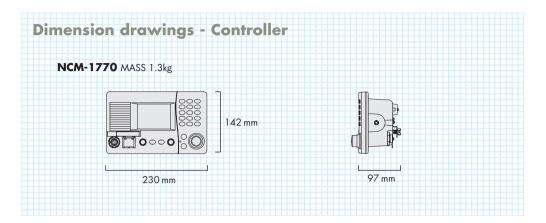
StarNetwork™

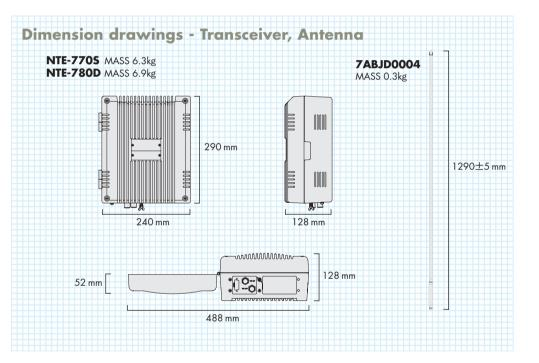
JRC has been providing sales and support of products since 1915! Today, JRC offers comprehensive support through its organisation, in partnership with a world-wide StarNetwork[™] of over 270 fully qualified agents, giving support 24 hours a day, 7 days a week, and 365 days a year!

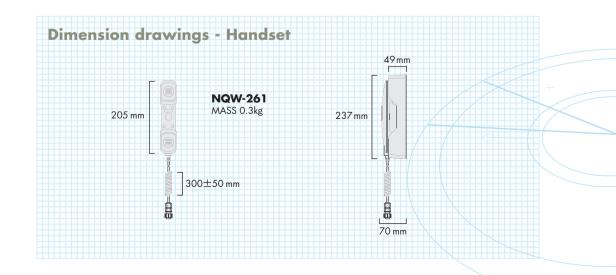












VHF series – specifications

Model		JHS-770S	JHS-780D
GMDSS compliance			V
General			
Communicat	ion mode	simplex/semi-duplex	simplex/duplex
Frequency ro	ange	155.00 - 163.50MHz	
TX	Ŭ	155.00 - 163.50MHz (simplex/semi-duplex), 156.00 - 157.45MHz (duplex)	
RX		155.00 - 163.50MHz (simplex/semi-duplex), 160.60 - 162.05MHz (duplex)	
Output powe	er	25W/1W	
Modulation		radiotelephone G3E/F3E, DSC/ATIS G2B/F2B	
Channel spa		25kHz	
Frequency a	ccuracy	within ±10x10 ⁻⁶	
Antenna imp		50Ω unbalanced	
DSC CH70		built in	
DSC CH70	frequency	156.525MHz	
	message LOG	20 distress messages	
	0	20(TX)+20(RX) non-distress messages	
Channel capacity			
ITU/USA/C	anada	57 channels max	
Inland Wate	rway	57 channels max	
Private		200 channels max (channel steps: 25kHz, 12.5kHz, 10kHz)	
Weather		10 channels max	
Memory		10 channels max	
Inputs			
IEC-61162-	1		GPS
IEC-61162-2	2		AIS
Outputs			
IEC-61162-1		VDR/S-VDR	
Audio		600 Ω OdBm balanced (to VDR/S-VDR), unbalanced (to ext. loudspeaker)	
RS232C		for external printer NKG-91 and DPU-414	
Environmental conditions			
Power voltag		DC 24V +30% -10%	
Current cons		DC 24V input, 8.3A max	
Ambient con	dition	temperature: -15°C +55°C (range for full performance 0°C +40°C)	
Optional items			
Power supply unit		NBD-865 (for AC operation)	
Remote VHF controller		NCM-1770(with handset, cradle and cable)	
VHF channel selector		NCM-2000	
Controller connection bo>	<	NQD-2770	
Flush mounting kit		MPBC42957(for NCM-1770)	
Controller bracket		MPBX44354	
Handset		NQW-261 (with cradle)	
Handset connection box		NQE-1847	
Handset connection box	(waterproof)	NQE-1845(flush mount) / NQE-1846(wall mount)	
Printer (table mount)		DPU-414	
Printer (flush mount)		NKG-91	
External speaker (wall mo	ount)	NVS-423	
External speaker (flush mo		NVS-423A	
Extension board		CQD-7701 (required for multiple controllers)

• Specifications may be subject to change without notice.

For further information, contact:

2007.10

Japan Radio Co., Ltd. URL http://www.jrc.co.jp/eng/ JRC Since 1915 Main Office: Nittochi Nishi-Shinjuku bldg. 10-1, Nishi-Shinjuku 6-chome Shinjuku-ku, Tokyo 160-8328, Japan Telephone: +81-3-3348-4099 Facsimile: +81-3-3348-4139 **Overseas Branches : Seattle, Amsterdam, Athens** Liaison Offices : Taipei, Manila, Jakarta, Singapore, Hanoi, Shanghai, New York 26EM **R100** ISO9001, ISO14001 Certified

CAT.No.Y5-79 (No.210-1-3) D Printed in Japan